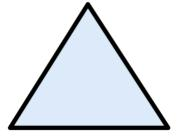
Decorate and pot your plant



use your checklist to make sure you have all the items you need



Lets stick the shapes and animals to your pot




stick on 1 big blue triangle



stick on 3 red squares


stick on 2 yellow circles



stick on the big dog



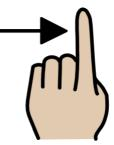
Now write your name on the label and stick it on to your pot.



3. Add 100 ml of water to the soil and stir



4. Add the soil to the plant pot



5. Use your finger to make a big hole in the middle of the soil



6. Put your plant in the hole and push the soil around it



7. Water your plant



8. Check on your plant every week and water it. Watch it grow.