Let's Recycle Right bingo game

Learn through play

This game is a fun way of learning what can be recycle in the clear recycling sack.



For up to 16 players Includes:
16 bingo boards
11 caller cards

Before you start:

- Collect qty 9 counters per person this could be plastic milk bottle lids, counters or cardboard cereal box or paper cut into squares.
- Print off the Bingo Boards and Caller Cards below, single sided, in colour. Laminate if you wish to use again in future.

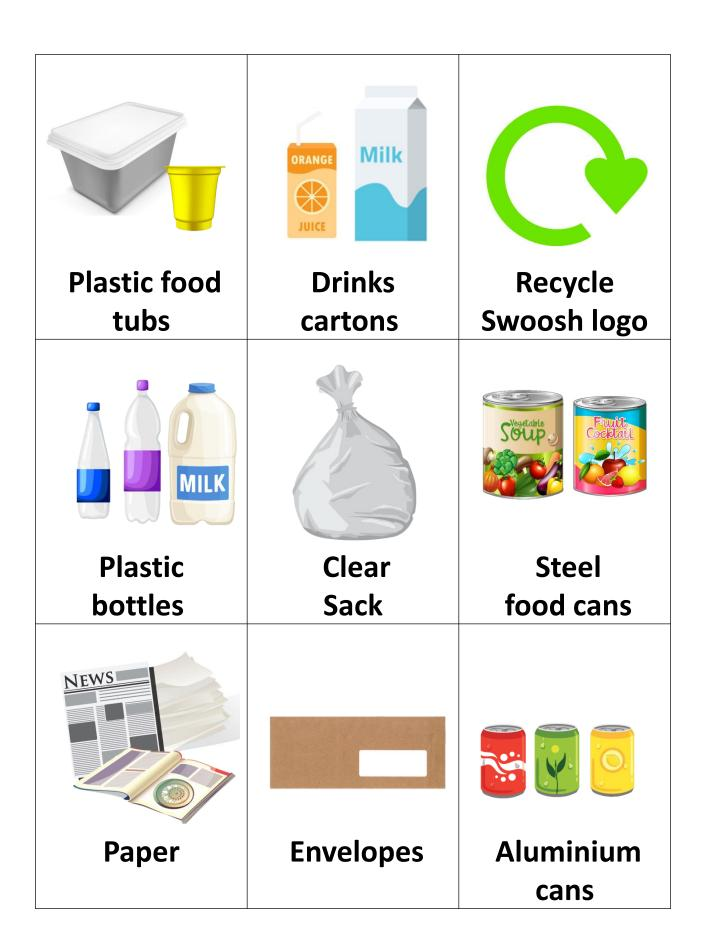
Setting Up

- Choose one person to be the Bingo Caller. The Bingo Caller has all of the Caller Cards and Winner Cards.
- Issue a Bingo Board to each of the Players.
- Place all the bottle lids/cardboard squares in the centre of the table. During
 the game the Players place the lids the over the pictures on their Bingo Boards
 as the items are called out by the Bingo Caller.

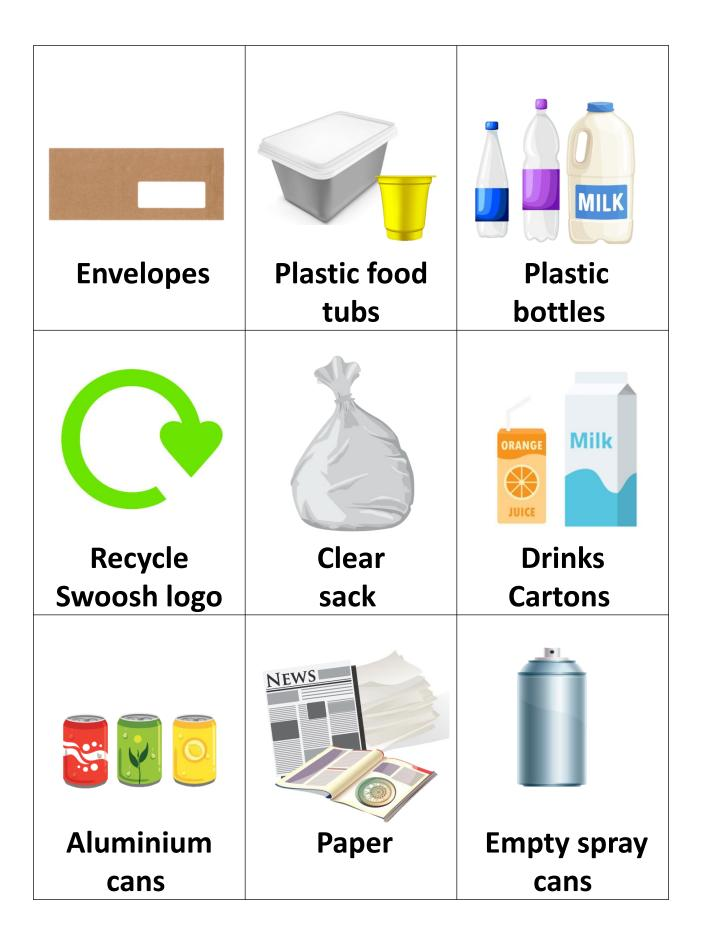
Play Bingo!

- 1. The Caller selects one of the Caller Cards, holds it up and reads out the description.
- 2. Each of the Players places a lid over the image of the item called on their Bingo Board.
- 3. Repeat items 1 and 2 until a Player has 3 lids on their board in a line either horizontally or vertically or diagonally. Once a Player has 3 lids in a row they call out 'Line!'.
- 4. The Caller then checks the Players Bingo Board to confirm the row is correctly called.
- 5. <u>To Win:</u> Play continues until a Player has covered their whole Bingo Board with lids and calls out 'Bingo!'.
- 6. All Players now clear their boards of lids placing them back into the centre of the table.
- 7. The game can be repeated again and again.







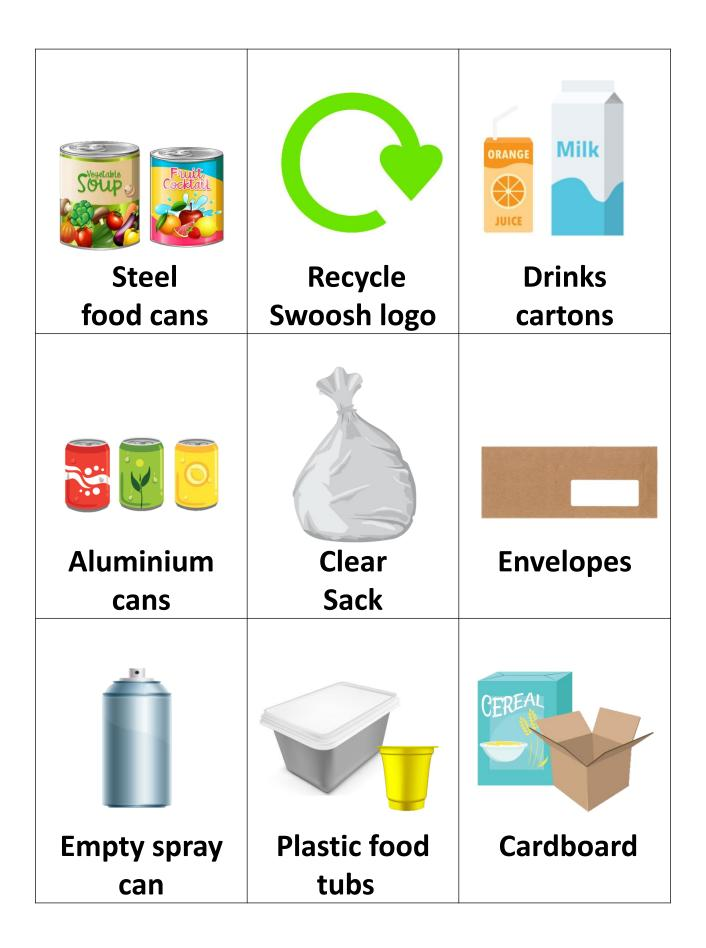










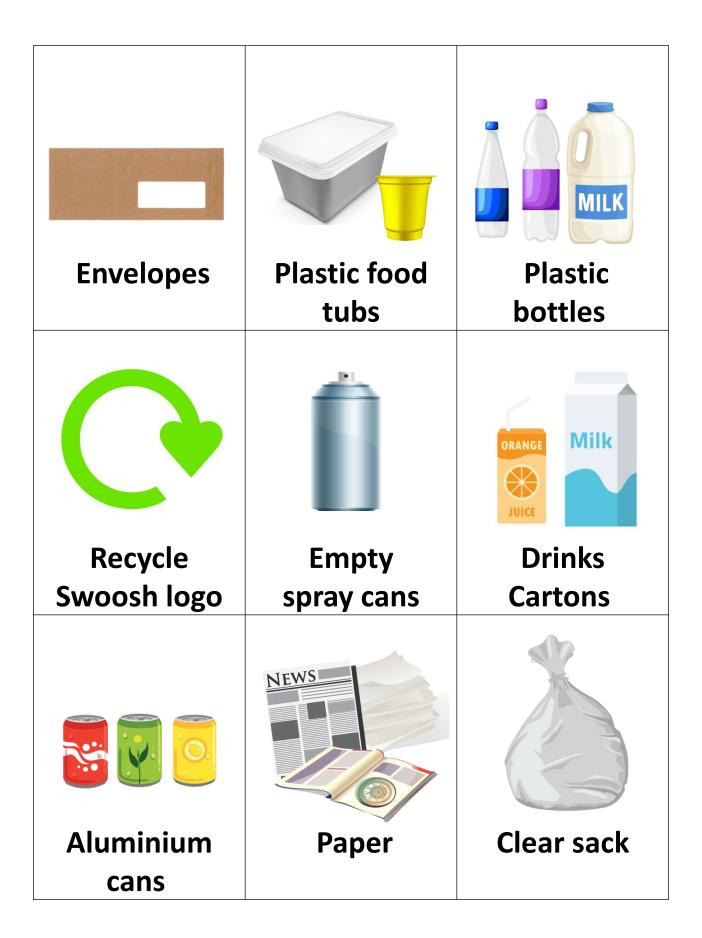




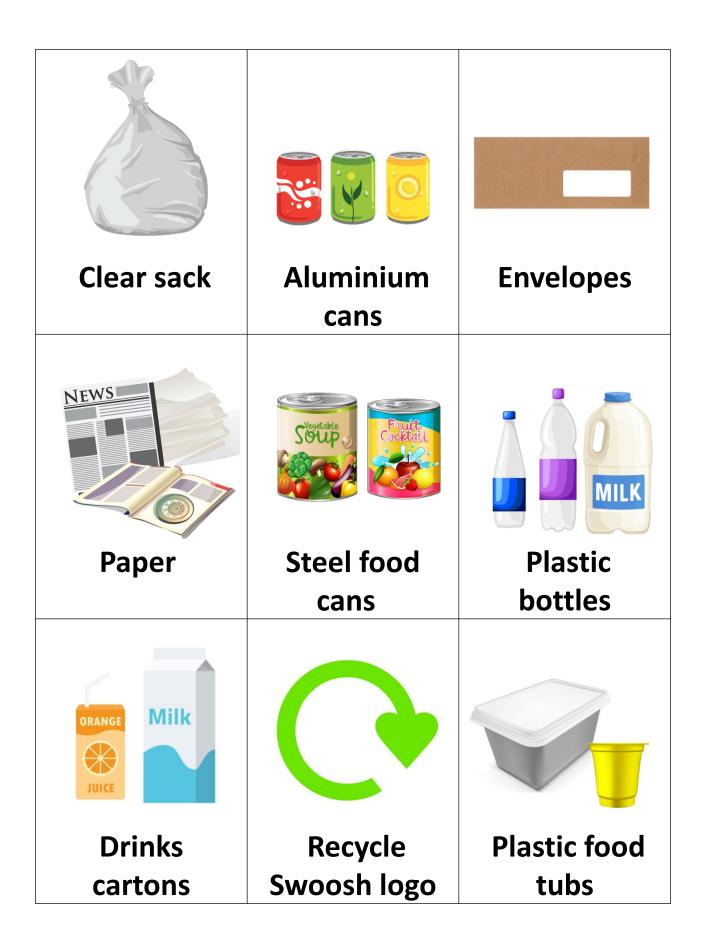
















Aluminium cans





Steel food cans



Paper



Envelopes



Plastic bottles




Drinks cartons



Plastic food tubs



Cardboard



Empty spray cans



Clear recycling sack



Recycle Swoosh logo